

Flying Probe for Inter-Chip USB

Model USBEX260A-IC

Getting Started Guide

		PROT	OCOL TEST SOLUTIONS	
D MMC (Cla drts)	0000	6.955 813 151	(··) UWB Frame	
The new (Clades de)	0100 0100	6.956 325 106		
ST among packet (Ep 0 po	0100 00FE	0.956 515 575	Wireless USB	
and the Canada and	0055	0,956 837 000	Licss USB	



Version 1.0 August 11, 2008

Copyright, Confidentiality and Disclaimer Statements.

While the information in this publication is believed to be accurate, Ellisys makes no warranty of any kind to this material including, but not limited to, the implied warranties of merchantability and fitness for a particular purpose. Ellisys shall not be liable for any errors contained herein, or for incidental or consequential damages in connection with the furnishing, performance or use of this material.

No part of this publication may be reproduced, stored in a retrieval system or transmitted, in any form or by any means, photocopying, recording or otherwise, without prior written consent of Ellisys. No third party intellectual property right liability is assumed with respect to the use of the information contained herein. Ellisys assumes no responsibility for errors or omissions contained in this book. This publication and features described herein are subject to change without notice.

Copyright (C) Ellisys 2008. All rights reserved.

All products or services mentioned in this manual are covered by trademarks, service marks, or product names as designated by the companies who market those products.

This manual is populated throughout with screens captured from a specific version of Ellisys Protocol Analyzer software. All the information contained in the screens are samples and serve as instructional purposes only.

Document Revision History

Date	Revision	Changes
August 11, 2008	1.0	Initial release.

Ellisys Contact Details

Ellisys	Phone:	+41 22 777 77 89
Chemin du Grand-Puits 38	Fax:	+41 22 777 77 90
CH-1217 Meyrin Geneva	Email:	<u>info@ellisys.com</u>
Switzerland	Web:	www.ellisys.com



Conditions of Use and Limited Warranty Terms

These conditions and terms are deemed to be accepted by the customer at the time the product is purchased, leased, lent or used, whether or not acknowledged in writing.

Conditions of Use

The customer is only authorized to use the product for its own activities, whether professional or private. Thus, the customer is, in particular, forbidden to resell, lease or lend the product to any third party. In addition, the customer has, in particular, no right to disassembly, modify, copy, reverse engineer, create derivative works from or otherwise reduce or alter the product. The product may also not be used in any improper way.

Limited Warranty Coverage

Ellisys warrants to the original customer of its products that its products are free from defects in material and workmanship for the warranty period. Subject to the conditions and limitations set forth below, Ellisys will, at its option, either repair or replace any part of its products that prove defective by reason of improper workmanship or materials. Repaired parts or replacement products will be provided by Ellisys on an exchange basis, and will be either new or refurbished to be functionally equivalent to new. If Ellisys is unable to repair or replace the product, it will refund the current value of the product at the time the warranty claim is made. In no event shall Ellisys' liability exceed the original purchase price of product.

Excluded Products and Problems

This limited warranty does not cover any damage to this product that results from improper installation, accident, abuse, misuse, natural disaster, insufficient or excessive electrical supply, abnormal mechanical or environmental conditions, or any unauthorized disassembly, repair, or modification. This limited warranty also does not apply to any product on which the original identification information has been altered, obliterated or removed, has not been handled or packaged correctly, or has been sold as second-hand. This limited warranty only applies to the original customer of the product for so long as the original customer owns the product. This limited warranty is non-transferable.

This limited warranty covers only repair, replacement or refund for defective Ellisys products, as provided above. Ellisys is not liable for, and does not cover under warranty, any loss of data or any costs associated with determining the source of system problems or removing, servicing or installing Ellisys products.

Obtaining Warranty Service

To obtain warranty service, you may return a defective product to the authorized Ellisys dealer or distributor from which you purchased the Ellisys product. Please confirm the terms of your dealer's or distributor's return policies prior to returning the product. Typically, you must include product identification information, including model number and serial number with a detailed description of the problem you are experiencing. You must also include prod of the date of original retail purchase as evidence that the product is within the applicable warranty period.

The returned product will become the property of Ellisys. Repaired or replacement product will be shipped at Ellisys' expense. Repaired or replacement product will continue to be covered by this limited warranty for the remainder of the original warranty or 90 days, whichever is longer.

Limitations

THE FOREGOING IS THE COMPLETE WARRANTY FOR ELLISYS PRODUCTS AND SUPERSEDES ALL OTHER WARRANTIES AND REPRESENTATIONS, WHETHER ORAL OR WRITTEN. EXCEPT AS EXPRESSLY SET FORTH ABOVE, NO OTHER WARRANTIES ARE MADE WITH RESPECT TO ELLISYS PRODUCTS AND ELLISYS EXPRESSLY DISCLAIMS ALL WARRANTIES NOT STATED HEREIN, INCLUDING, TO THE EXTENT PERMITTED BY APPLICABLE LAW, ANY WARRANTY THAT MAY EXIST UNDER NATIONAL, STATE, PROVINCIAL OR LOCAL LAW INCLUDING BUT NOT LIMITED TO ANY IMPLIED WARRANTY OF NON-INFRINGEMENT, MERCHANTABILITY OR FITNESS FOR A PARTICULAR PURPOSE. ALL WARRANTIES, WHETHER EXPRESS OR IMPLIED, ARE LIMITED TO THE PERIODS OF TIME SET FORTH ABOVE. SOME STATES OR OTHER JURISDICTIONS DO NOT ALLOW THE EXCLUSION OF IMPLIED WARRANTIES OR LIMITATIONS ON HOW LONG AN IMPLIED WARRANTY LASTS, SO THE ABOVE LIMITATIONS MAY NOT APPLY TO YOU.

ELLISYS PRODUCTS ARE NOT AUTHORIZED FOR USE AS CRITICAL COMPONENTS IN LIFE SUPPORT EQUIPMENT OR FOR APPLICATIONS IN WHICH THE FAILURE OR MALFUNCTION OF THE PRODUCTS WOULD CREATE A SITUATION IN WHICH PERSONAL INJURY OR DEATH IS LIKELY TO OCCUR. ELLISYS SHALL NOT BE LIABLE FOR THE DEATH OF ANY PERSON OR ANY LOSS, INJURY OR DAMAGE TO PERSONS OR PROPERTY BY USE OF PRODUCTS USED IN APPLICATIONS INCLUDING, BUT NOT LIMITED TO, MILITARY OR MILITARY-RELATED EQUIPMENT, TRAFFIC CONTROL EQUIPMENT, DISASTER PREVENTION SYSTEMS AND MEDICAL OR MEDICAL-RELATED EQUIPMENT.

ELLISYS' TOTAL LIABILITY UNDER THIS OR ANY OTHER WARRANTY, EXPRESS OR IMPLIED, IS LIMITED TO REPAIR, REPLACEMENT OR REFUND. REPAIR, REPLACEMENT OR REFUND ARE THE SOLE AND EXCLUSIVE REMEDIES FOR BREACH OF WARRANTY OR ANY OTHER LEGAL THEORY. TO THE FULLEST EXTENT PERMITTED BY APPLICABLE LAW, ELLISYS SHALL NOT BE LIABLE TO THE CUSTOMER OF AN ELLISYS PRODUCT FOR ANY DAMAGES, EXPENSES, LOST DATA, LOST REVENUES, LOST SAVINGS, LOST PROFITS, OR ANY OTHER INCIDENTAL OR CONSEQUENTIAL DAMAGES ARISING FROM THE PURCHASE, USE OR INABILITY TO USE THE ELLISYS PRODUCT, EVEN IF ELLISYS HAS BEEN ADVISED OF THE POSSIBILITY OF SUCH DAMAGES. SOME STATES OR OTHER JURISDICTIONS DO NOT ALLOW THE EXCLUSION OR LIMITATION OF INCIDENTAL OR CONSEQUENTIAL DAMAGES, ST HE ABOVE LIMITATIONS OR EXCLUSIONS MAY NOT APPLY TO YOU.

Severability

If any provision or any portion of any provision contained in these terms is held to be invalid, illegal or unenforceable by a court of competent jurisdiction, then the remaining provisions, and if a portion of any provision is unenforceable, then the remaining portion of such provision shall, nevertheless, remain in full force and effect. The parties undertake to negotiate in good faith with a view to replace such invalid, illegal or unenforceable provision or part thereof with another provision not so invalid, illegal or unenforceable with the same or similar effect, and further agree to be bound by the mutually agreed substitute provision.

Warranty Period

The warranty begins on the date of purchase and covers a period of two (2) years.

Governing Law

These conditions and terms shall be governed by and construed in accordance with the law of Switzerland.

Jurisdiction; Venue

The parties consent to the exclusive personal jurisdiction of, and venue in, the District Court of Geneva, Switzerland.



Table of Content

Chapter	1	Starting Out	4
	Kit Co	ontents	4
	Refere	ence Documentation	4
	Termi	nology	4
	USB E	Explorer 260 Protocol Analyzer	4
Chapter	:2	Using the Probe	4
1		Setup for Protocol Analyzer Access to an Embedded USB Link	
	Settin	ng Up to Tap a Standard USB Link	4
Chapter	:3 (Getting Support	4



Figures Index

Figure 1 - Flying Probe Kit Contents	. 4
Figure 2 - USB Explorer 260 Protocol Analyzer	. 4
Figure 3 - Attaching Probe and Analyzer to an Embedded Link	. 4
Figure 4 - Flying Leads Connector Assembly	. 4
Figure 5 - USB Test Board	. 4
Figure 6 - 4-Pin to 4-Pin Connector Assembly	. 4



Chapter 1 Starting Out

Introduction

The USB Flying Probe Kit is intended to allow a functionally non-intrusive solder-in access (by an Ellisys protocol analyzer) to an embedded Universal Serial Bus (USB) link where standard USB connector access is not present.

Embedded USB links are typically used by embedded applications containing a microprocessor able to act as USB host. Peripherals are added to the microprocessor by using standard USB 2.0 physical connectivity, but are soldered onto the PCB and non-removable. Embedded links may either use the standard USB 2.0 electrical characteristics or the reduced voltages defined by the Inter-Chip USB (IC_USB) specification (Reference A).

An alternative use of the probe kit is to access a standard USB connection (involving Type A and Type B connectors) with the USB Test Board (see Figure 1), which provides a convenient 4-pin tap for access by the Flying Probe, along with jumpers on each line that can be removed for testing purposes and an in-line jumper to be used for current measurement.

The USB Flying Probe is specifically designed to operate with the Ellisys USB Explorer 260 Protocol Analyzer (not included) and is designed to support all IC_USB voltages supported by Reference (A). The probe supports all speeds defined by the USB 2.0 specification: Low-speed (1.5 Mbps), Full-speed (12 Mbps) and High-speed (480 Mbps).



Kit Contents

The probe kit consists of the following (see Figure 1):

- 1. USB Flying Probe Body Assembly
- 2. USB Test Board
- 3. Flying Leads connector assembly
- 4. 4-Pin-to-4-Pin Connector assembly.
- 5. USB Power Cable (Type A connector to 5.5mm Jack, Male)




Figure 1 - Flying Probe Kit Contents

Reference Documentation

Various documentation may be useful in probing embedded USB implementations. Please refer to the documentation listed below as appropriate.

- A) USB Serial Bus Specification, USB Implementer's Forum (USB-IF), http://www.usb.org/developers/docs/
- B) Inter-Chip USB Supplement to the USB Specification, USB-IF, http://www.usb.org/developers/docs/
- C) User Manual, Ellisys Explorer 260 Protocol Analyzer, http://www.ellisys.com/products/usbex260/download.php



Terminology

Note that VBUS and IC_VDD may be used synonymously in this document. D+ and DP, may be used synonymously in this document with IC_DP. D- and DM may be used synonymously with IC_DM.

Peripheral, peripheral device, and device may be used synonymously in this document.

USB Explorer 260 Protocol Analyzer

The Probe Kit is designed and optimized for use with the Ellisys USB Explorer 260 Protocol Analyzer (not included). The analyzer is shown below in Figure 2. For more information on the USB Explorer 260 Protocol Analyzer, please visit the Ellisys Website at the link shown here: <u>http://www.ellisys.com/products/usbex260/index.php</u>.



Figure 2 - USB Explorer 260 Protocol Analyzer



Chapter 2 Using the Probe

Basic Setup for Protocol Analyzer Access to an Embedded USB Link

To access an embedded USB link, see Figure 3 and follow the instructions shown below:

- Connect the Flying Probe Body (see Figure 1, item 1) at the Type B port marked "To EX260 Analyzer" to an Ellisys USB Explorer 260 Protocol Analyzer (front-panel Type A Port) using a standard Type A-to-Type B USB Cable (not supplied).
- 2. On the Flying Probe Body, power the port marked "5VDC" using the supplied USB Power Cable (Figure 1, item 5) from any USB Type A connector.
- 3. Attach the Flying Leads Connector assembly (Figure 4) to the embedded USB link using best commercial soldering practices. Connect RED to VBUS, BLK to GND, WHT to D+, and GRN to D-.

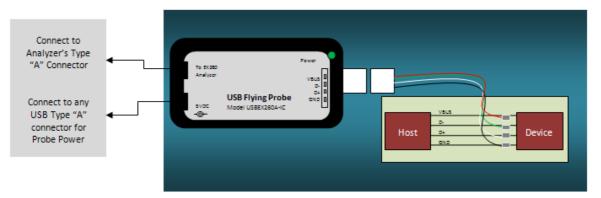


Figure 3 - Attaching Probe and Analyzer to an Embedded Link




Figure 4 - Flying Leads Connector Assembly

Setting Up to Tap a Standard USB Link

In some cases, testing requirements may dictate that a standard (non-embedded) USB link be accessed by the Flying Probe Kit. To enable this, Ellisys provides a convenient USB Test Board with the Probe Kit (Figure 5).



The USB Test Board provides a direct connection, through jumpers, from the A connector to the B connector. A 4-Pin connector is installed between the A and B connectors, for access by the Probe Kit. A red jumper located on the VBUS line can be removed and replaced with an ammeter to make current measurements.

To connect the USB Test Board to the Probe Kit, use the 4-Pin-to-4-Pin Connector Assembly (Figure 6) supplied with the Probe Kit.



Figure 5 - USB Test Board



Figure 6 - 4-Pin to 4-Pin Connector Assembly



Chapter 3 Getting Support

Ellisys provides technical assistance at no charge.

For technical assistance with this product, please contact <u>support@ellisys.com</u>.

For sales information, please contact sales@ellisys.com.

Additionally, users may submit a technical support request through the Ellisys website at <u>http://www.ellisys.com/support/contact.php</u>.

